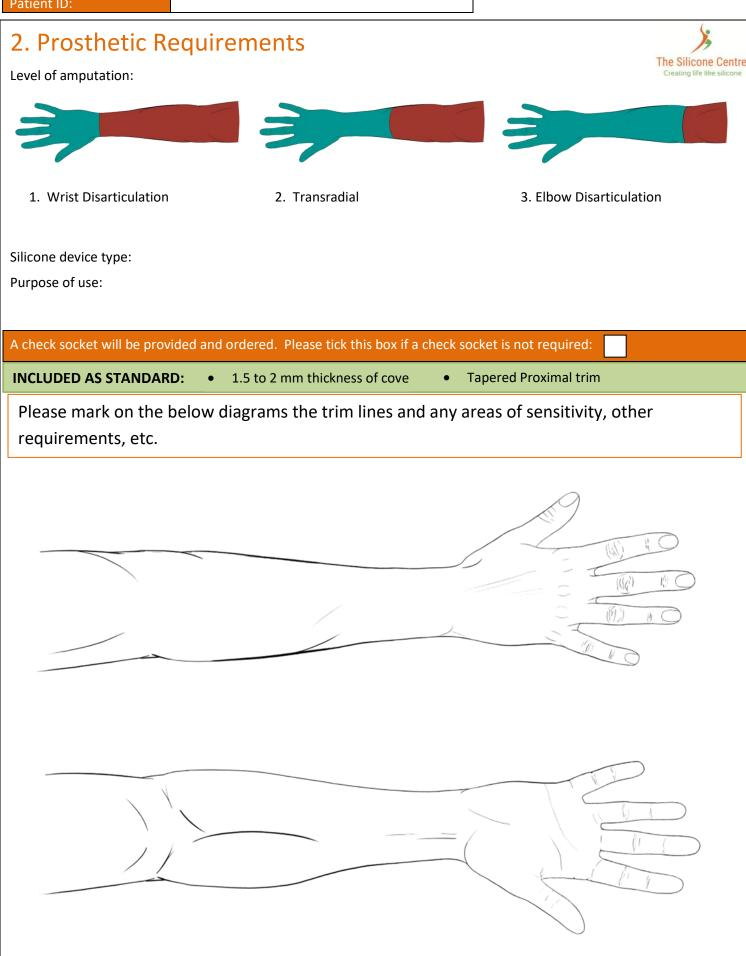
Order Form - Right Lower Arm (BE1-R)

Patient:		-		
Clinician:				
Email:				
Telephone:				
Purchase Order Number:				The Cilianna Contro
Company:				The Silicone Centre
Date:				Creating life like silicone
				actured in accordance with the information the order lead time and expected outcome.
1. Patient Histo	orv			
Clinical/Medical history:	,			
Chilical Wedical History.				
Peripheral Artery/Vascular	Disease:		Diabetic:	
Current health and tissue o	condition:			
Previous silicone device:				
Medication – antithrobolit	ic, hypertensive	e, insulin, etc.		

Distributed by OPC Health, 26-32 Clayton Rd, Clayton VIC 3168 P: 1300 672 937 E: sales@opchealth.com.au W: opchealth.com.au

www.thesiliconecentre.com Page 1 of 6



www.thesiliconecentre.com Page 2 of 6

3. Measurements

Left Arm Length: _____

Right (Affected) Arm length: _____

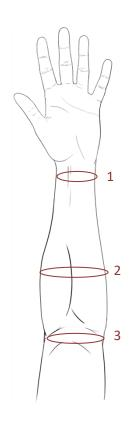


Hand Length: _____ Hand Length: _____

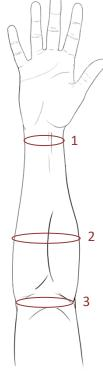
Left Arm circumference;

Right (Affected) Arm circumference; 1: ______

2:_____







4. Colour Mato	:h		The Silicana Co
Product Type	Uniform:	Toned: Reality:	The Silicone Ce Creating life like silic
Base Colour			
Colour Swatch Number			
Colour Key			
Secondary Colour			$O \subseteq O$
Colour Swatch Number			
Colour Key			
Tertiary Colour		F\ U_L, 7	
Colour Swatch Number			The state of the s
Colour Key			1 5 1000
Additional Colours (Reality	Only)		X Y 1
Colour Swatch Number			
Colour Key			
Additional Colours (Reality	Only)		
Colour Swatch Number) \
Colour Key			
Additional Colours (Reality	Only))
Colour Swatch Number			
Colour Key			
Additional Colours (Reality	Only)		
Colour Swatch Number			
Colour Key			
Veins:			
Raised Flat	Spider		
Freckles:			
Light Medium	Dark	_\	/
Hair (additional cost):			1
Tattoo (additional cost):			
Body Art (additional cost):	H		
		\	
		1	\

www.thesiliconecentre.com Page 4 of 6

4. Colour Match (continued)	The Silicone Centre
Nail Colour Chart (*Not available in uniform finish)	Creating life like silicone
Silicone:	
Acrylic*:	
Tip:	
Upper Nail Bed:	
Body:	
Lower Nail Bed:	
Root/Moon*:	
Nail Length:	
Tip Length:	
5 Comments:	

5. Comments (continued)	The Silicone Centre Creating life like silicone
6. Essential Requirements Checklist	
Contact Details Patient history	
Amputation details and prosthetic requirements	
Dorsum and Palmer marked on cast or check silicone	
Ring / finger jewellery	
Cast of both affected and sounds side (or 3D STL file)	
Trim lines marked on cast or on form	
Measurements	
Colour match Photographs	
Thotographs	

www.thesiliconecentre.com Page 6 of 6